

Electric - Qmax 50 m³/h - 833 l/min (220 USgpm) - Hmax 52 m (170 ft)

Code: 8381063934



Indicative picture of the product

Product Data

Suction port

Threaded - 2" ISO 228 (BSP)

Delivery port

Threaded - 2" ISO 228 (BSP)

Qmax

50 m³/h - 833 l/min (220 USgpm)

30 111

52 m (170 ft)

Solids handling

15 mm (0.6 ")

Motor power

11 kW - 15 HP

Motor type

IEC standard

Winding for inverters

Cast iron frame

Motor brand

WEG W22 Premium

Weight

185 kg

Close-coupled self-priming centrifugal pump with electric motor

Characteristics

The J series self-priming centrifugal pumps are used in applications where a rapid priming capacity is required from demanding suction heights combined with the ability to transfer and manage polluted fluids, dirty and abrasives with suspended large diameter solids. The system is based on an inspectable pump casing which also acts as a water tank allowing a first quick priming without auxiliary systems, simplifying management of the system and reducing the time for maintenance. Within the physically permitted suction height limits, J pumps are a more comfortable and reliable solution than submersible pumps and vertical submersed impeller pumps.

Benefits

1) Rapid self-priming

Without foot valve up to a height of 7.5 m (24.5 ft)

2) High resistance

To abrasive liquids which are turbid and sandy

3) Semi-open impeller

High thickness casting impact resistant

4) Wear plate

Easily replaceable cast iron wear plate, front to the impeller

5) Easy maintenance

Removable front cover for direct access to the impeller

Applications

Industry:

clean, dirty, sandy, muddy, neutral, alkaline, acidic liquids; low viscous petroleum products, solvents even if dirty; milk of lime, caustic soda; washing, cooling, recirculation, smoke scrubbing.

Treatment:

pumping polluted corrosive wastewater containing sand, mud or solids in suspension; dosing neutralizing liquids; pumping out settled sludge.

Naval

loading and unloading; bilge pumping; washing, firefighting, stripping, sanitary duty and circulation.

Agriculture:

surface irrigation; liquid manure oxygenation; transfer and spraying liquid manure or fertilizers; distribution of liquid animal feed; transfer of wine must; washing.

Varisco S.r.I. has certified its Quality, Environment and Safety Management System in accordance with the requirements of the international standard ISO 9001-14001-45001, recognized by the Lloyd Register.



Performance Curves

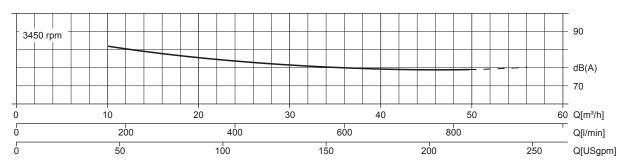
Test according to UNI EN ISO 9906 standard - level 2B Test liquid: clean water, density 1.000 kg/m³ Spherical solids handling: D.15 mm (0.6")

Priming time 3.450 rpm: 20s from 1,5 m (5 ft)

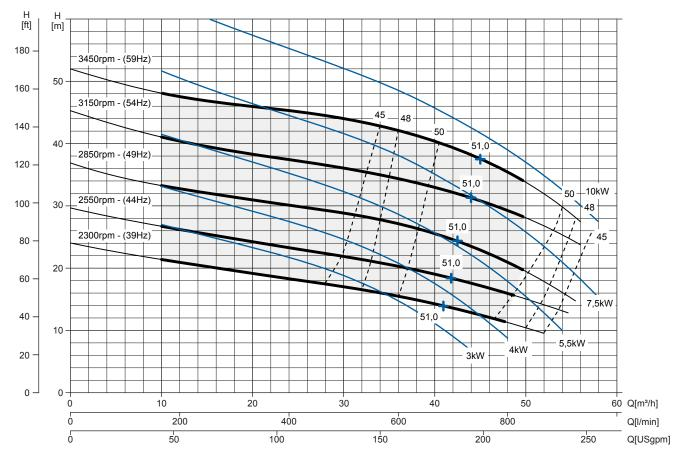
Installed power: 11 kW - 15 HP (3450 rpm)

Noise curve

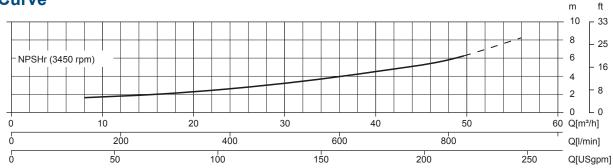
dB(A)=max noise level at 1 m



Multiple speed curve



NPSHr Curve





TECHNICAL DATA

Pump

| Pump model | J 2-180 K10 |
|------------------|-------------------------------------|
| Qmax [3,450 rpm] | 50 m³/h - 833 l/min (220 USgpm) |
| Hmax [3,450 rpm] | 52 m (170 ft) |
| Suction port | Threaded - 2" ISO 228 (BSP) |
| Delivery port | Threaded - 2" ISO 228 (BSP) |
| Impeller type | Semi-open, 4 vanes |
| Solids handling | 15 mm (0.6 ") |
| Casing | stainless steel ASTM A351 CF3M |
| Impeller | stainless steel inox ASTM A351 CF3M |
| Wear plate | stainless steel ASTM A351 CF3M |
| Non-return valve | Check-valve, FKM |
| Shaft | Stainless steel SAF 2205 |
| Mechanical seal | Silicon carbide / Silicon carbide |
| Elastomers | FKM |
| Lubrication | Grease |

Motor

| Mains supply (Three-phase) | 380 VD/660 VY ± 5% | 400 VD/690 VY ± 10% | 415 VD ± 5% | 460 VD/800 VY ± 10% | 480 VD/830 VY ± 5% |
|------------------------------|--|------------------------|---------------|------------------------|-----------------------|
| Frequency (Nominal speed) | 50 Hz ± 3% / 2.900 rpm | | | 60 Hz ± 3% / 3.450 rpm | |
| Absorbed current | 21,1/12,1 A | 20,4/11,8 A | 20,2/11,7 A | 18,1/10,4 A | 17,7/10,3 A |
| Starting Current Is/In | 7.5 | 8 | 8.5 | 9 | 9.5 |
| Efficiency (100%) | 91,2% (IE3) | 91,4% (IE3) | 91,4% (IE3) | 91% (IE3) | 91% (IE3) |
| Model | WEG W22 Premium | | | | |
| Standards | IEC 60034-1 | | | | |
| Construction | cast iron, TEFC | | | | |
| Mounting arrangement | IM 2001 B35 | | | | |
| No. poles | 2 | | | | |
| Rated power | 11 kW - 15 HP | | | | |
| Degree of protection | IP55 | | | | |
| Markings | CE, UL, CSA, EAC | | | | |
| Insulation class/Temperature | F/80°K | | | | |
| Duty type | Continuous - S1 Variable - suitable for inverter use (30-60 Hz) | | | | |
| Temperature sensors | PTC, available as option | | | | |

Arrangement

| Model | Close-coupled N |
|-------------------|---|
| Dimensions | 420 x 1001 x 526 mm (16 x 39 x 20") |
| Painting | Polyurethan enamel, average thickness of 100 μm |
| Color | RAL 5010 blue (standard) |
| Features | Close-coupled with rigid coupling "N" |
| Height connection | 0,3 mm (13") |

Options

| Flanged ports DN50 PN16 EN1092-1 Type B | cod. 10042790 |
|--|-------------------|
| Flanged ports 2" ANSI B16.1 Class 125 R.F. | cod. 10042826 |
| Automatic mechanical seal greaser | cod. 10008316 |
| Integrated VSD motor inverter | Available by 2021 |

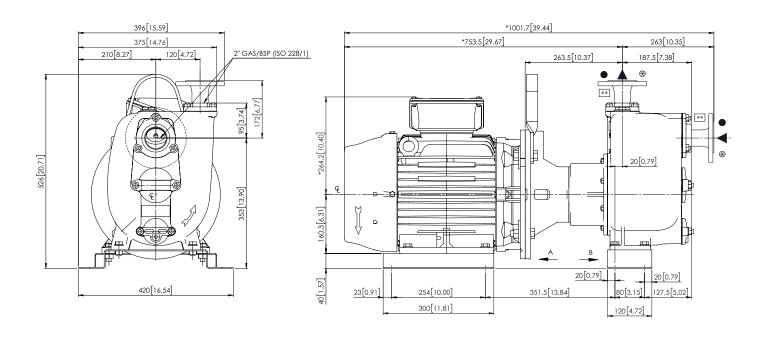
Weigh

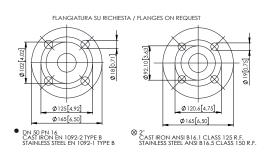
| Net weight | 185 ka |
|------------|--------|

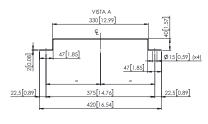


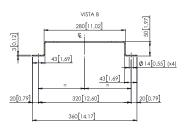
DIMENSIONS

mm [in]









PACKAGING DIMENSIONS

Dimensions

JE 2-180 K10 NT22 (L x W x H mm) Gross weight (pump + packing) 720 x 270 x 480 + BOX 197 kg

